

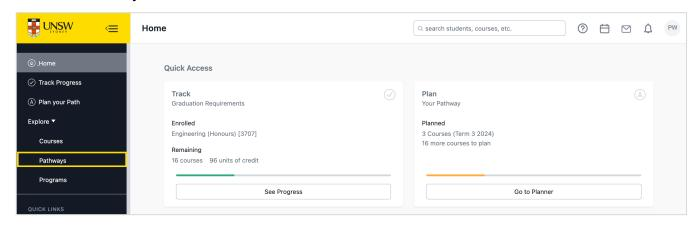
Apply a pathway

A pathway is a recommended study plan for how to complete your program. It shows you the courses you need to take, term by term, to complete your program.

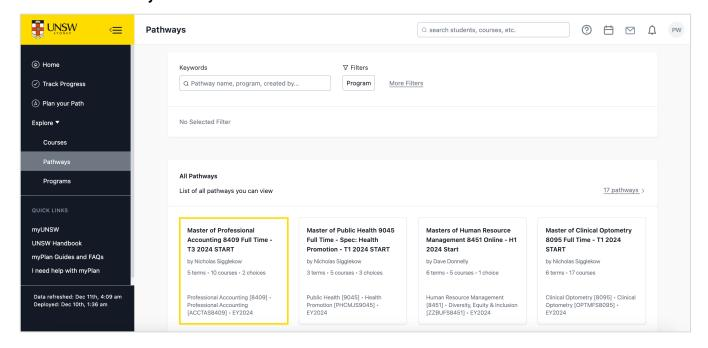
You can apply the pathway and follow as is for your entire study plan or make changes to meet your needs. Alternatively, you can opt to not apply a pathway and instead create your study plan from scratch.

Instructions:

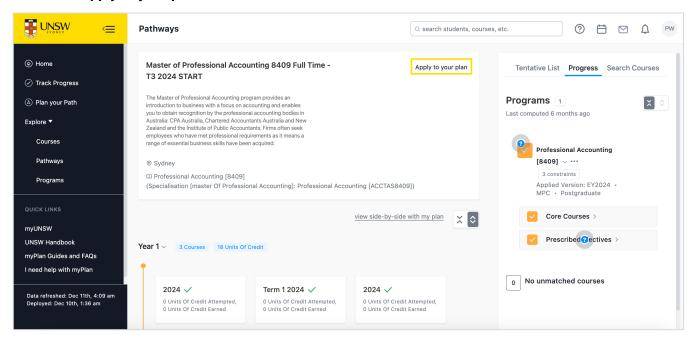
1. Select Pathways in the side menu.



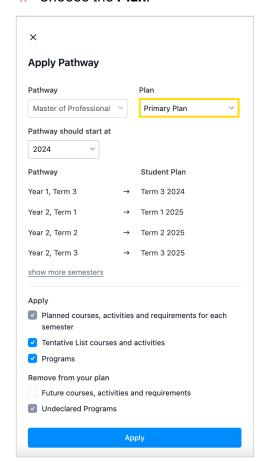
Select a Pathway to view the details.



3. Select Apply to your plan.



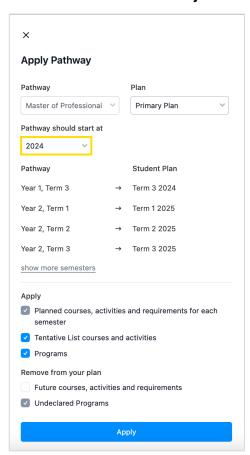
4. Choose the Plan.



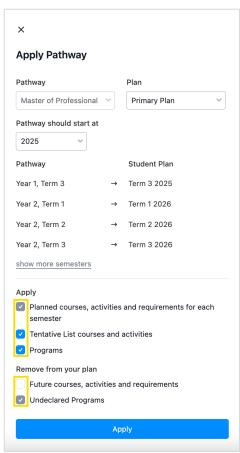
You can make the pathway your primary plan or you can create a new plan. If you choose to create a new plan, you will need to provide a new plan name.



5. Select where the Pathway should start at.



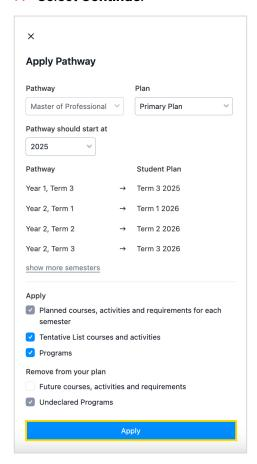
6. Select or deselect **checkboxes** to apply to your plan or remove from your plan.



Page 3



7. Select Continue.



The pathway applies as your study plan for the entirety of your program. You can revise your study plan to meet your preferences.

