


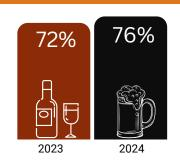
DRUG-RELATED HARMS AND RISKS




Among recent drivers, 50% reported driving a vehicle within 3 hours of consuming illicit drugs and 29% while over the legal limit of alcohol.



Percentage who reported past year non-fatal depressant and stimulant overdose.

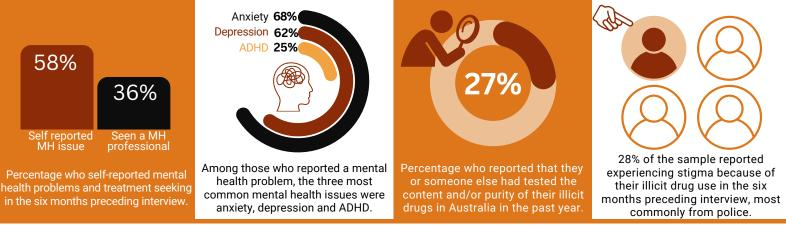


Percentage who obtained an AUDIT score of eight or more, indicative of past year hazardous alcohol use.

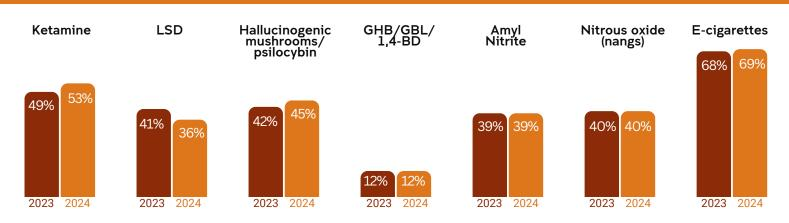


n 2024, 82% reported using two or more drugs on the last occasion of ecstasy or related drug use: the most commonly used combination of drug classes was depressants and stimulants (29%).

OTHER BEHAVIOURS

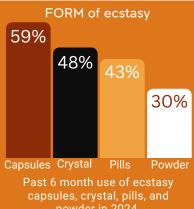


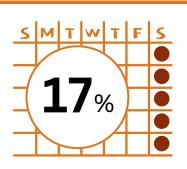
PAST 6 MONTH USE OF SELECT DRUGS



ECSTASY







Of those who had recently used any ecstasy, 17% reported weekly or more frequent use, stable from 2023 (14%).

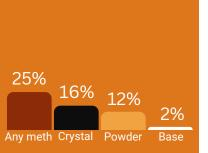


Median amounts of ecstasy consumed in a 'typical' session.



In 2024, more participants perceived the availability of all forms of ecstasy as 'easy' or 'very easy' relative to 2023.

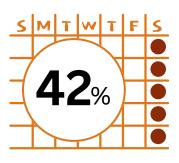
METHAMPHETAMINE



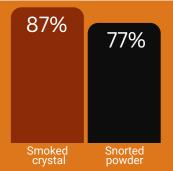
FORM of methamphetamine

Past 6 month use of any methamphetamine, crystal, powder and base in 2024.

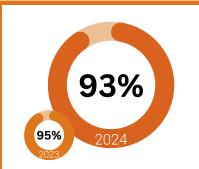
COCAINE



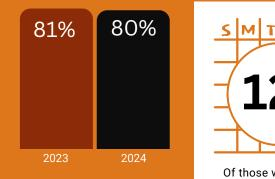
Of those who had recently used any methamphetamine, 42% reported weekly or more frequent use, stable from 2023 (38%).



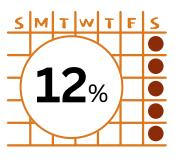
87% of participants who had recently used crystal smoked it. Of those who had recently used powder, 77% snorted it.



Percentage who perceived crystal methamphetamine as being 'easy' or 'very easy' to obtain.

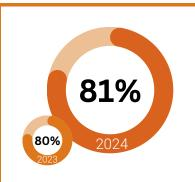


Past 6 month use of any cocaine remained stable between 2023 and 2024.



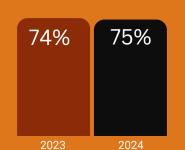
Of those who had recently consumed cocaine, 12% reported weekly or more frequent use, stable from 2023 (9%). **5 \$350 \$350** 2023 2024

The median reported price for a gram of cocaine.

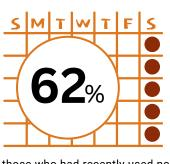


Percentage who perceived cocaine as being 'easy' or 'very easy' to obtain.

CANNABIS AND/OR CANNABINOID-RELATED PRODUCTS

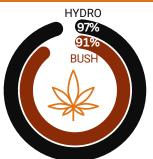


Past 6 month use of non-prescribed cannabis and/or cannabinoidrelated products was stable between 2023 and 2024.



Of those who had recently used nonprescribed cannabis, 62% reported weekly or more frequent use, stable from 2023 (58%).





Percentage who perceived cannabis/cannabinoid-related products as being 'easy' or 'very easy' to obtain (stable from 2023).